





# SLIM LINE



www.**satel**.eu

# SLIM LINE is a line of PIR and dual-tech (PIR + MW) motion detectors



# One enclosure, many devices

The stylish, slim enclosure is made of high quality plastic.

The uniform appearance of all detectors makes it difficult for an intruder to identify a specific model used in the system. PIR motion detectors

#### SLIM-PIR / SLIM-PIR-PET

- EN 50131 Grade 2 compliance sensitivity adjustment
- selectable LED indicator color (4 colors available)
- remote LED indicator enable/disable

#### SLIM-PIR-LUNA / SLIM-PIR-LUNA-PET

- EN 50131 Grade 2 compliance
- sensitivity adjustment possibility to switch between two specified sensitivity levels (SENS terminal)
- selectable LED indicator color (7 colors available)
- remote LED indicator enable/disable
- additional white LED illumination
  - possibility of remote control or activation by movement detection

# SLIM-PIR-PRO

- EN 50131 Grade 3 compliance
- active IR antimasking (with delay: 1 s / 60 s)
- sensitivity adjustment
- selectable LED indicator color (7 colors available)
- remote LED indicator enable/disable

#### Dual-tech motion detectors (PIR+MW)

#### SLIM-DUAL / SLIM-DUAL-PET

- EN 50131 Grade 2 compliance
- individual adjustment of PIR and MW sensors sensitivity
- selectable LED indicator color for alarm signaling (4 colors available)
- remote LED indicator enable/disable

#### SLIM-DUAL-LUNA / SLIM-DUAL-LUNA-PET

- EN 50131 Grade 2 compliance
- individual adjustment of PIR and MW sensors sensitivity
- selectable operation modes: PIR+MW, PIR or MW
- possibility to switch between two: levels of sensitivity and operation modes (SENS terminal)
- selectable LED indicator color (7 colors available)

#### SLIM-DUAL-PRO

- EN 50131 Grade 3 compliance
- active IR antimasking (with delay: 1 s / 60 s)
- individual adjustment of PIR and MW sensors sensitivity
- selectable LED indicator color (7 colors available)

- detector configuration: on-board potentiometer pet immunity function (SLIM-PIR-PET) detection area:
- » 15 m x 20 m, 90° (SLIM-PIR)
  - » 12 m x 13 m, 90° (SLIM-PIR-PET)
- detector configuration:
- » on-board buttons » OPT-1 keyfob

detector configuration:

creep zone protection

» OPT-1 kevfob

» on-board buttons

detection area: 20 m x 24 m, 90°

- detection area:
  - » 20 m x 24 m, 90° (SLIM-PIR-LUNA)
  - » 12 m x 13 m, 90° (SLIM-PIR-LUNA-PET)
- creep zone protection (SLIM-PIR-LUNA)

- built-in FOL resistors: 11kO
- pet immunity function (SLIM-PIR-LUNA-PET) integrated cover for electronics board
- protection plug-in terminal block – dismounting of electronics without unscrewing wire terminals
- built-in EOL resistors: 1.1 kΩ, 4.7 kΩ, 5.6 kΩ
- integrated cover for electronics board protection
- plug-in terminal block dismounting of electronics without unscrewing wire terminals
- built-in EOL resistors: 1.1 kΩ, 4.7 kΩ, 5.6 kΩ

pet immunity function (SLIM-DUAL-PET)

built-in EOL resistors: 1.1 kΩ

- detector configuration: on-board potentiometers
- detection area:
- » 15 m x 20 m, 90° (SLIM-DUAL)
- » 12 m x 13 m, 90° (SLIM-DUAL-PET)
- remote LED indicator enable/disable
- built-in LED illumination » possibility of remote control or activation by movement detection
- detector configuration:
- » on-board buttons » OPT-1 keyfob
- detection area:
- » 20 m x 24 m, 90° (SLIM-DUAL-LUNA)
- 12 m x 13 m, 90° (SLIM-DUAL-LUNA-PET)
- remote LED indicator enable/disable
- detector configuration:
- » on-board buttons
- » OPT-1 keyfob
- detection area: 20 m x 24 m, 90°
- creep zone protection

- creep zone protection (SLIM-DUAL-LUNA) pet immunity function (SLIM-DUAL-LUNA-PET)
- integrated cover for electronics board protection
- plug-in terminal block dismounting of electronics without unscrewing wire terminals
- built-in EOL resistors: 1.1 kΩ, 4.7 kΩ, 5.6 kΩ
- integrated cover for electronics board protection
- plug-in terminal block dismounting of electronics without unscrewing wire terminals
- built-in EOL resistors: 11kO 47kO 56kO

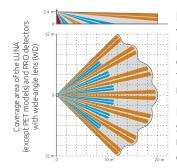
# **Reliable motion detection**

# A unique lens

Each detector comes with a modern lens designed and manufactured in Japan – specially for SATEL. It provides a very large detection area with dimensions up to 20 m x 24 m and 90° viewing angle.



Design of the lens, as well as the material of which it was made, make it exceptionally resistant to deformation.



#### New motion detection algorithm

Years of experience combined with the latest technologies used in production of motion detectors have enabled the development of an advanced new generation motion detection algorithm. Thanks to this, SLIM LINE detectors provide reliable detection of intruders throughout the entire monitored area, without causing unwanted alarms.

#### Digital temperature compensation

SLIM LINE detectors dynamically adjust the motion detection algorithm to changes in ambient temperature, so these changes do not affect the effectiveness of the detectors.

# DUAL – two detection paths: PIR and MW

In addition to infrared sensors (PIR), the dual technology detectors are also provided with microwave sensors (MW), which significantly increases immunity to unwanted alarms caused by rapid temperature changes in the protected room or movements of air masses within the coverage area.

MW sensor


Creep zone protection



#### Quick lens replacement

MADE IN JAPAN

As you can easily replace the complete front part with the lens, the SLIM LINE detectors\* can be quickly and conveniently customized to suit the needs of the premises, e.g. to the shape of protected room. The wide-angle (WD) lenses are fitted as standard, but curtain (CT) and long-range (LR) lenses are also optionally available.



# Signaling covering attempts

The SLIM LINE detectors in the PRO version have the function of active anti-masking using infrared radiation. As a result, attempts to neutralize them by covering, taping up or spraying the lens with paint or transparent varnish, are signaled.





# Quick and easy installation

### 1 Practical enclosure opening / closing mechanism

You can open the enclosure with a flat tip screwdriver, while no tools are required to close it.



EOL resistors



# 2 Plug-in terminal block

The LUNA and PRO versions come with a plug-in terminal block. When removing the electronics board, you do not have to unscrew the wire terminals. It also allows you to quickly change the detector model.

# 3 Built-in EOL resistors

All SLIM LINE detectors have built-in end-of-line resistors designed to work with SATEL alarm control panels (1.1 k $\Omega$ ).

The LUNA and PRO models are additionally provided with resistors for quicker installation in systems based on third-party control panels (4.7 k $\Omega$ , 5.6 k $\Omega$ ).

# 4 Adjustable wall and ceiling mounting bracket

Design of the SLIM LINE detectors allows installation directly on a flat surface.

If the detector needs to be mounted at a different angle for optimal adjustment of the protected area to the room, you can use the BRACKET D mount. Thus you can adjust the detector tilt angle in two planes: up to 35° vertically and up to 90° horizontally.

To meet the EN 50131 requirements for Grade 3, the PRO model bracket is provided with a tamper switch.



# **Remote configuration**

A possibility, available in the LUNA and PRO models, to change the detector settings by using the OPT-1 keyfob, is a great convenience for the installer. Therefore, you can change the configuration (the sensors' sensitivity, operating mode or the LEDs lighting manner) comfortably, without having to open the detector enclosure each time.



45° 45° 20°



#### Additional light source

Models marked as LUNA come with additional built-in white LEDs. Consequently, these detectors can be used e.g. as motion responsive corridor lighting that can also work in the event of a power outage in the network.

Lighting function can be controlled remotely or activated for a specified time when motion is detected.

It is possible to remotely switch between two sets of detector sensitivity parameters. This allows you to change the motion detection settings e.g. depending on the state of the partition to which the detector is assigned.

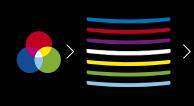
If the partition is disarmed, the detector can switch on the light in response to the slightest movement. When the partition is armed, the detector can use settings appropriate to eliminate unwanted alarms.

# Selection of LED indicator lighting color

SLIM LINE detectors offer the possibility of choosing the LED indicator color. There are 7 colors available for the LUNA and PRO models: dark blue, red, purple, white, yellow, green and light blue. For the remaining detectors, you can only choose from the first four colors.

SATEL sp. z o. o.

If necessary, the LED indicator can be turned off permanently.





tel. 58 320 94 00: fax 58 320 94 01 ul. Budowlanych 66, 80-298 Gdańsk e-mail: trade@satel.pl

SLIM LINE

The manufacturer reserves the right to change the specifications and technical data of devices Images are for illustrative purposes only and may differ from the actual products. U-SLIMLINE-EN1019